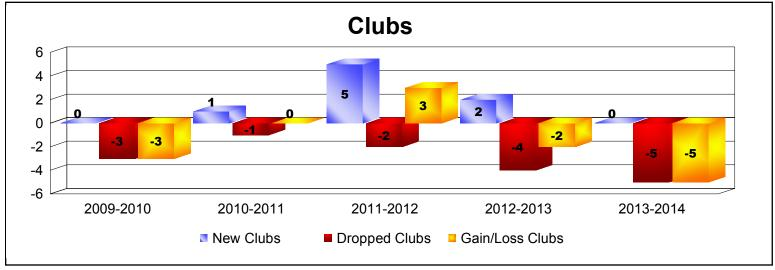
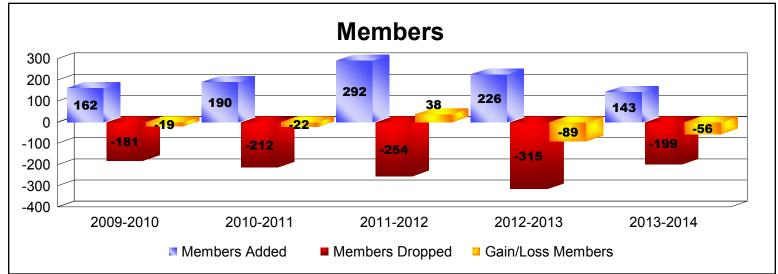
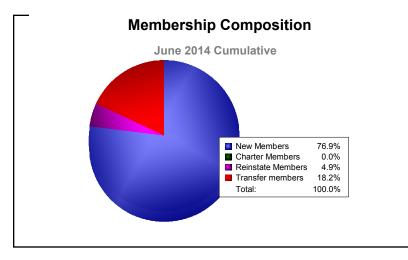
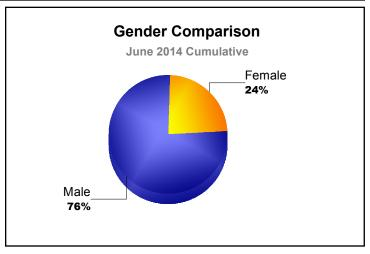
District 103CC As of June 2014 Cumulative

Year	New Clubs	Dropped Clubs	Gain/ Loss Clubs	New Members	Charter Members	Reinstate Members	Transfer Members	Total Member Added	Total Members Dropped	Gain/ Loss Members
2009-2010	0	-3	-3	133	0	5	24	162	-181	-19
2010-2011	1	-1	0	123	20	15	32	190	-212	-22
2011-2012	5	-2	3	108	133	7	44	292	-254	38
2012-2013	2	-4	-2	107	53	25	41	226	-315	-89
2013-2014	0	-5	-5	110	0	7	26	143	-199	-56
Average	2	-3	-1	116	41	12	33	203	-232	-30









MBR0065 Page 1 of 1 9/2/2014 12:29:25PM